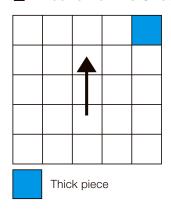
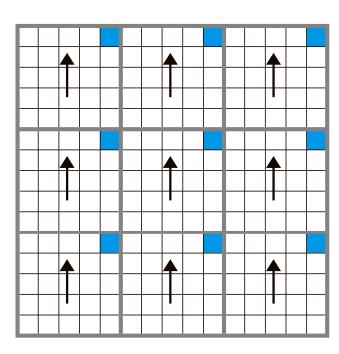


■ Direction of the Sheet






As indicated in the figure above, up-facing direction is where thick pieces are placed on the top right.

The standard installation is to have all the sheets facing the same direction.

■ Installation Photo



1st Feb. 2019 Copyright © LIXIL Corporation, All rights reserved.